
DIAMOND







CORE CUTTING APPLICATIONS FOR SPECIAL JOB WORK

- Overhead Coring -102mm x 300mm depth
- Longer Deep Coring on RCC Piles
 - 102mm x 3000mm depth
- Longer Deep Coring on RCC Foundation
- 77mm x 3000mm depth

DIAMOND WALL CUTTING





WALL CUTTING APPLICATIONS ON RCC WALL AND SLAB

Diamond Wall Sawing for RCC Slab Openings

DIAMOND







WIRE CUTTING APPLICATIONS

Diamond Wire Sawing for RCC Large Cutting Sizes

REBAR FIXING

ON RCC STRUCTURES





CORE DRILLING AND REBAR FIXING

Rebar Fixing on RCC Column and Floor with Fischer Chemical Mortar

MECH AND

CHEM ANCHORS FIXINGS





DRILLING & MECHANICAL ANCHOR BOLTS FIXING ON RCC WALL

Drilling, Mechanical and Chemical Anchor Bolts Fixing on RCC Wall

REBAR SCANNING & DEMOLITION





REBAR SCANNING & DEMOLITION APPLICATIONS

Rebar Scanning on RCC Slab and Concrete Demolition

UNDER WATER

APPLICATIONS






UNDERWATER DRILLING


CORE DRILLING

AND CHEMICAL ANCHORING



FLOOR SAW







STITCH



